


made in the USA



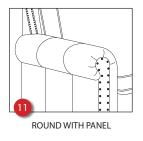




You design it. We'll make it. Start with the arm style and then decide on the type of back. Next, choose the perfect leg. Then, select your favorite seam styling.

We'll build it anyway – so why not design it your way?

1. CHOOSE YOUR ARM





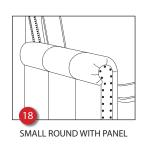




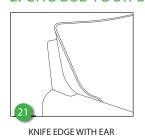








2. CHOOSE YOUR BACK





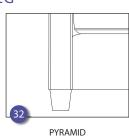


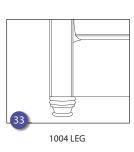


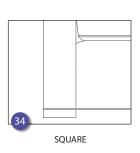


3. CHOOSE YOUR LEG





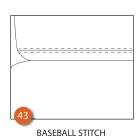




4. CHOOSE YOUR SEAM

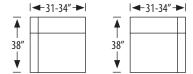




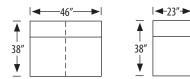


MAKE IT YOURS After you've chosen your arm, back, leg and seam, build your custom seating area from any of the 15 seating options. The possibilities are nearly endless. If you'd like a little inspiration, refer to the combinations on the back page – they are our most popular. But really, decide what best fits your space and be adventurous with your choices!

Line drawings not to scale. Contact your McKinley Leather representative or call our offices for help in planning your perfect space.



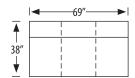
MY-1L Left Arm Facing Chair
MY-1R Right Arm Facing Chair
outside H 36-38 W 31-34 D 38 in. | inside H 17-20 W 24 D 23 in.
seat H 20 in. | arm H 25 in.



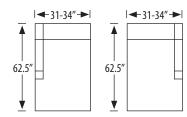
MY-AL Armless Loveseat outside H 36-38 W 46 D 38 | inside H 17-20 W 44 D 23 seat H 20

MY-AC Armless Chair

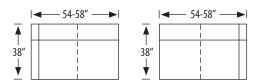
outside H 36-38 W 23 D38 in. \mid inside H 17-20 W 23 D 23 in. seat H 20 in.



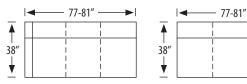
MY-AS Armless Sofa outside H 36-38 W 69 D 38 in. \mid inside H 17-20 W 69 D 23 in. seat H 20 in.



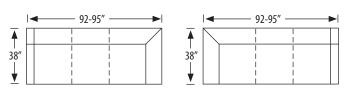
MY-LCH Left Arm Facing Chaise MY-RCH Right Arm Facing Chaise outside H 36-38 W 31-34 D 62.5 in. | inside H 17-20 W 24 D 46 in. seat H 20 in. | arm H 25 in.



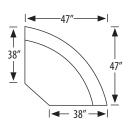
MY-2L Left Arm Facing Loveseat
MY-2R Right Arm Facing Loveseat
outside H 36-38 W 54-58 D 38 in. | inside H 17-20 W 45 D 23 in.
seat H 20 in | arm H 25 in.

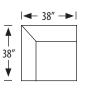


MY-3L Left Arm Facing Sofa
MY-3R Right Arm Facing Sofa
MY-3L Left Arm/3R Right Arm - S Sleeper Sofa
outside H 36-38 W 77-81 D 38 in. | inside H 17-20 W 66 D 23 in.
seat H 20 in. | arm H 25 in.



MY-3LAC Left Arm Facing Corner Sofa MY-3RAC Right Arm Facing Corner Sofa outside H 36-38 W 92-95 D 38 in. | inside H 17-20 W 66 D 23 in. seat H 20 in. | arm H 25 in.





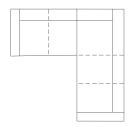
MY-RC Round Corner outside H 36-38 W 47 D 38 in. \mid inside H 17-20 W 25.5 in. seat H 20 in.

MY-SC Square Corner outside H 36-38 W 38 D 38 in. | inside H 17-20 W 23 in. seat H 20 in.

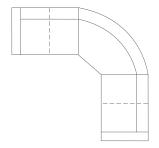
BUILD YOUR ITEM NUMBER ORDER FORM



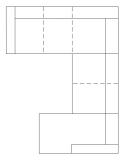
A few of our most popular combinations...



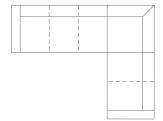
MY-2L Left Arm Facing Loveseat MY-3RAC Right Arm Facing Corner Sofa



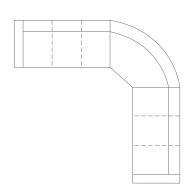
MY-2L Left Arm Facing Loveseat MY-RC Round Corner MY-2R Right Arm Facing Loveseat



MY-3LAC Left Arm Facing Corner Sofa MY-AL Armless Loveseat MY-RCH Right Arm Facing Chaise



MY-3L Left Arm Facing Sofa MY-SC Square Corner MY-2R Right Arm Facing Loveseat



MY-3L Left Arm Facing Sofa MY-RC Round Corner MY-3L/3R - S Sleeper Sofa



P. O. Box 1030 3131 West Main Street Claremont, North Carolina 28610 828-459-2884